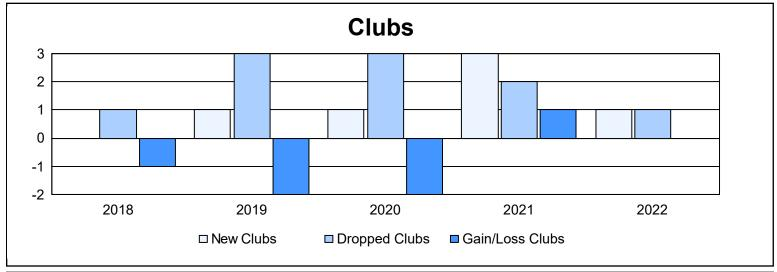
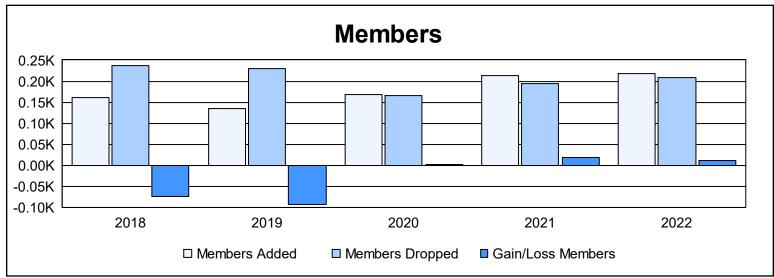
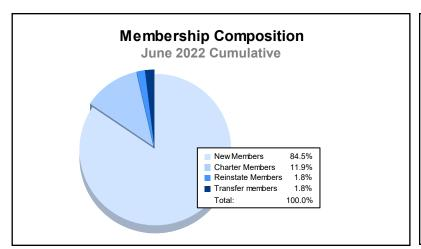
District LC 3

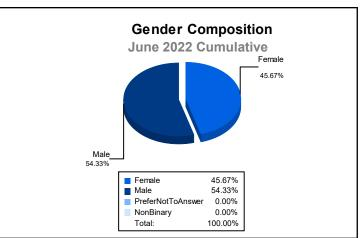
As of June 2022 Cumulative

Year	New Clubs	Dropped Clubs	Gain/ Loss Clubs	New Members	Charter Members	Reinstate Members	Transfer Members	Total Member Added	Total Members Dropped	Gain/ Loss Members
2017-2018	0	1	-1	150	2	7	3	162	236	-74
2018-2019	1	3	-2	95	23	4	13	135	229	-94
2019-2020	1	3	-2	136	24	4	4	168	166	2
2020-2021	3	2	1	113	93	3	3	212	193	19
2021-2022	1	1	0	185	26	4	4	219	208	11
Average	1	2	-1	136	34	4	5	179	206	-27









MBR0065 Page 2 of 2 4/10/2023 8:12:54AM